


NEW PLAYGROUND

LEAVE THE ROADS BEHIND

The 765 GRAVEL family has been designed for the discerning gravel rider in pursuit of endless roads, miles of boundless adventure or pure speed and control once a number has been pinned on.

The family includes RS, non RS or electric versions and has been designed from the ground up as a dedicated gravel platform. No stone has gone unturned in the pursuit of creating the ultimate performance gravel bike for weekend warriors, gravel purists or seasoned racers in search of marginal gains.





CARBON CORE

DESIGNED & MANUFACTURED BY LOOK

Since LOOK's beginning in the cycling world, at a time when metal was king, our material of choice has always been carbon. For over 30 years, we have developed - within our own factories - a unique expertise and an extensive know-how in carbon fiber technologies to achieve highly-specific and performance-oriented properties.





TIRE CLEARANCE

Clearance for 700x40 or 650x2.1 tires. The stock 700x40mm tires provide a balance bewteen road performance and off-road comfort and traction. 50% road use, 50% off-road use.

Capable of accommodating other types of wheel and tyre:

Road-type wheels: 700×28 or 32 mm. Fitted with this type of tyre cross-section, with a prescribed pressure of between 4 and 6 bars, it can rival the performance of a bike designed exclusively for the road. 100% road use

 $650B \times 2.1$ mountain bike-style wheels. By reducing the diameter of the rim, a wider tyre of up to 54 mm can be mounted. All-terrain then takes the upper hand, for 70% track, 30% road use.

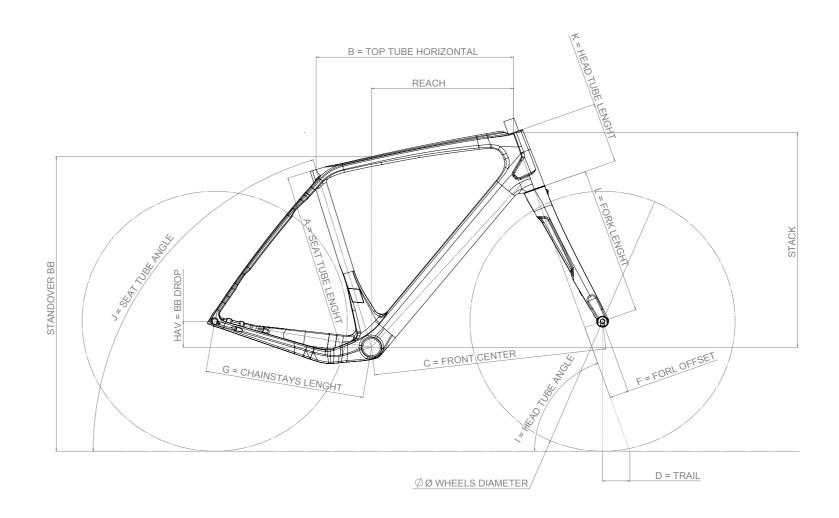
DIRECT DRIVE CONCEPT

The integrated stem is designed to compliment the frame's aesthetic and to be both lightweight and rigid to ensure precise bike handling. The DIRECT DRIVE concept enables the simultaneous development of all steering components (fork, headset, stem and handlebars). This ensures that there is no apparent loss of rigidity in the cockpit and provides a real sense of security and performance.





GEG ME TRY GRAVEL



765 GRAVEL GEOMETRY WHEELS DIAMETER IN MM:700

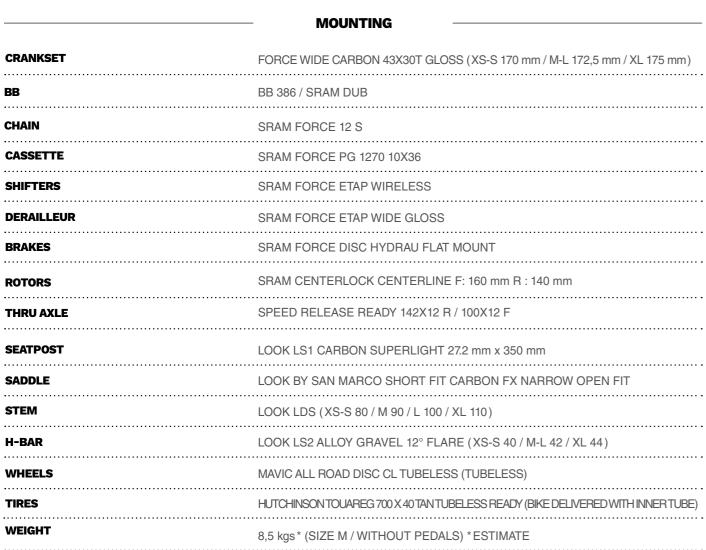
	Stack (mm)	Reach (mm)	()	- ()				D (mm)	F (mm)	G (mm)	K (mm)	L (mm)	HAV (mm)
XS	530,0	355,0	70,3	74,0	470,0	507,0	577,0	72,0	50,0	420,0	111,5	395,0	70,0
S	554,0	365,0	70,3	74,0	490,0	524,0	595,5	72,0	50,0	420,0	137,0	395,0	70,0
M	578,0	375,0	70,3	73,0	510,0	552,0	614,0	72,0	50,0	420,0	162,5	395,0	70,0
L	602,0	385,0	70,3	73,0	535,0	569,0	632,5	72,0	50,0	420,0	188,0	395,0	70,0
ΧI	626.0	395.0	70.3	73.0	560.0	586.5	651.0	72.0	50.0	420.0	213.5	395.0	70.0

I SRAM FORCE ETAP 2X12 I CARBON CHAMPAGNE GLOSSY

 765 GRAVEL RS

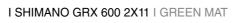
I SHIMANO GRX 810 2X11 | BLACK RED GLOSSY







	MOUNTING
CRANKSET	SHIMANO GRX 810 48X31 (XS-S 170 mm / M-L 172,5 mm / XL 175 mm)
ВВ	BB 386 / TOKEN NINJA TF 38624
CHAIN	SHIMANO HG 701
CASSETTE	SHIMANO HG 800 11X34
SHIFTERS	SHIMANO GRX 810
DERAILLEUR	SHIMANO GRX 810
BRAKES	SHIMANO RX 810 DISC HYDRAU FLAT MOUNT
ROTORS	SHIMANO MT 800 F: 160 mm R : 140 mm
THRU AXLE	SPEED RELEASE READY 142X12 R / 100X12 F
SEATPOST	LOOK LS2 CARBON 27.2 mm x 350 mm
SADDLE	LOOK BY SAN MARCO SHORT FIT DYNAMIC NARROW OPEN FIT
STEM	LOOK LDS (XS-S 80 / M 90 / L 100 / XL 110)
H-BAR	LOOK LS2 ALLOY GRAVEL 12° FLARE (XS-S 40 / M-L 42 / XL 44)
WHEELS	SHIMANO RX 570 DISC CL (TUBELESS)
TIRES	HUTCHINSONTOUAREG 700 X 40 TANTUBELESS READY (BIKE DELIVERED WITH INNER TUBE)
WEIGHT	8,9 kgs* (SIZE M / WITHOUT PEDALS) *ESTIMATE





*NON-CONTRACTUAL PICTURE

	MOUNTING
CRANKSET	SHIMANO GRX 600 46X30 (XS-S 170 mm / M-L 172,5 mm / XL 175 mm)
BB	BB 386 / TOKEN NINJA TF 38624
CHAIN	SHIMANO HG 601
CASSETTE	SHIMANO HG 700 11X34
SHIFTERS	SHIMANO GRX 600
DERAILLEUR	SHIMANO GRX 810
BRAKES	SHIMANO RX 400 DISC HYDRAU FLAT MOUNT
ROTORS	SHIMANO RT 70 F: 160 mm R : 140 mm
THRU AXLE	SPEED RELEASE READY 142X12 R / 100X12 F
SEATPOST	LOOK LS3 ALLOY 27.2 mm x 350 mm
SADDLE	LOOK BY SAN MARCO SHORT FIT DYNAMIC NARROW OPEN FIT
STEM	LOOK LS2 (XS-S-M 90 / L 100 / XL 110)
H-BAR	LOOK LS2 ALLOY GRAVEL 12° FLARE (XS-S 40 / M-L 42 / XL 44)
WHEELS	SHIMANO RS 370 DISC CL (TUBELESS)
TIRES	HUTCHINSON OVERIDE 700 X 38 TAN TUBETYPE (BIKE DELIVERED WITH INNER TUBE)
WEIGHT	9,7 kgs* (SIZE M / WITHOUT PEDALS) *ESTIMATE

······
•••••••••••••••••••••••••••••••••••••••
······
•••••••••••••••••••••••••••••••••••••••
······
•••••••••••••••••••••••••••••••••••••••
·····
······
······
·····
•••••••••••••••••••••••••••••••••••••••
•••••••
······
•••••••••••••••••••••••••••••••••••••••
······
······
······
 ·····
•••••••••••••••••••••••••••••••••••••••
······
•••••••••••••••••••••••••••••••••••••••
·····
······································
·····
•••••••••••••••••••••••••••••••••••••••
•••••••••••••••••••••••••••••••••••••••
······

765 GRAVEL RS

I CARBON CHAMPAGNE GLOSSY

SKU I 24491 (FOR M SIZE)

•••

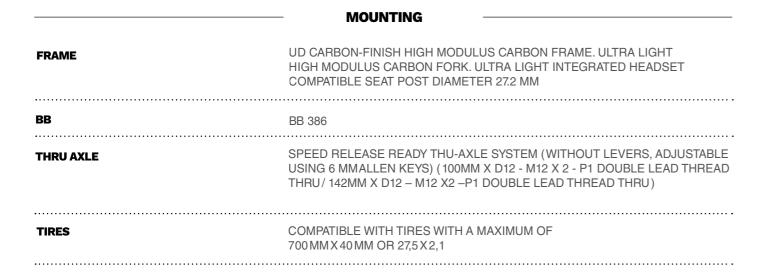




I BLACK RED GLOSSY

SKU I 24496 (FOR M SIZE)





	MOUNTING ————————————————————————————————————
FRAME	UD CARBON-FINISH HIGH MODULUS CARBON FRAME. ULTRA LIGHT HIGH MODULUS CARBON FORK. ULTRA LIGHT INTEGRATED HEADSET COMPATIBLE SEAT POST DIAMETER 27.2 MM
ВВ	BB 386
THRU AXLE	SPEED RELEASE READY THRU-AXLE SYSTEM (WITHOUT LEVERS, ADJUSTABLE USING 6 MMALLEN KEYS) (100MM X D12 - M12 X 2 - P1 DOUBLE LEAD THREAD THRU/ 142MM X D12 - M12 X2 -P1 DOUBLE LEAD THREAD THRU)
TIRES	COMPATIBLE WITH TIRES WITH A MAXIMUM OF 700 MM X 40 MM OR 27,5 X 2,1





AN ELECTRIC EXPERIENCE E-765 GRAVEL


REDISCOVER OFF-ROAD

Imagine a bicycle capable of taking you effortlessly anywhere you wished to go... It would be the E-765 Gravel. From pavement, to rough gravel roads and everything in between, nothing is too much thanks to a powerful and robust electric motor. Without sacrificing weight or looks, the bike will show you the world in a different light. It is quite possibly the most versatile bike ever designed.

Through the streets of the city or the winding backroads, for recreation and freedom or for racing... simply blend your muscle power with the bike's electric assist and enjoy the best of all worlds. The E-765 GRAVEL brings a whole new dimension to bike riding.












FAZUA MOTOR & DETACHABLE BATTERY

The German company, an expert in the development of the electric motor since 2013, has developed the most complete motor currently available on the market. Combine this motor unit with the MADE BY LOOK carbon frame seemed an obvious choice ever since the early design stages.

A detachable motor and battery only make sense if you can remove them from your bike for a lighter ride whenever you want. Designed as a single unit, the FAZUA electrical assistance used in the E-765 GRAVEL allows for the option of leaving the electrical unit at home.





- 1.4 KG
- LITHIUM ION
- 250W
- 7AH, 36V
- DEEP SLEEP AFTER 8 HOURS
- ~3,5H CHARGING TIME
- FAZUA CHARGER

- 1.9 KG
- MOTOR WITH 250 W (PEAK 400 W)
- SUPPORT 25 KM/H
- USB INTERFACE
- USE BOTH HANDS
- INSERTING: LOCKS IN PLACE AUDIBLY
- REMOVE: LIGHTEN LOCK

BOTTOM BRACKET

- 1.3 KG
- BOTH SIDED TORQUE MEASUREMENT
- 55NM (PEAK 60NM)
- STANDARD BCD 104 OR BCD 110







IMPRESSIVE PEDALLING ASSISTANCE

The low total weight produces a ride sensations that is close to that of a traditional bike. The neutrality of the motor interruption at 25 km/h is impressively fluid. There is no noticeable pedal resistances at speeds greater than this.

The remote control located on the handlebar enables precise control of the electrical assistance. There are 4 available modes: 0 W mode where you rely solely on your legs, two intermediate modes with respective power ratings of 125 W and 250 W, and finally, rocket mode, which can reach a maximum power of 400 W.

Control your range by making use of both muscle and electrical power. An average range of 86 kilometres has bee recorded for mixed use, while this figure is 32 kilometer in the moountains and 53 in the city.







CONNECTED BIKE

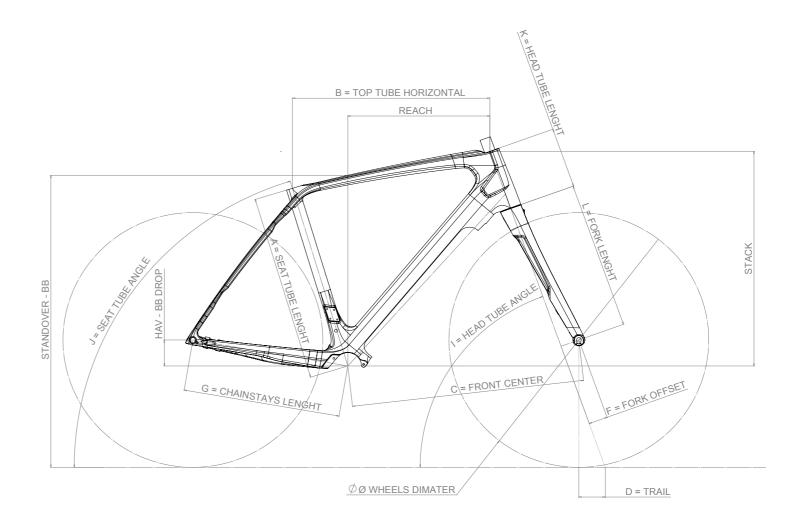
The free application offered by FAZUA converts the E-765 GRAVEL into a connected bike. Connected directly to the battery, track its life and charge status, as well as its temperature.

Including navigation and GPS tracking, the app can offer several routes to a chosen destination, stating the vertical chance and the distance that can be covered based on the battery charge status. Analyse your journeys in real time using the speedometer, and after your ride, by consulting a summary of your efforts.



GEO ME TRY

E-GRAVEL



E-765 GRAVEL GEOMETRY WHEELS DIAMETER IN MM: 700

		Reach (mm)	()	- ()					F (mm)	_	K (mm)	L (mm)	HAV (mm)
XS	530,0	355,0	70,3	74,0	470,0	507,0	577,0	72,0	50,0	420,0	111,5	395,0	70,0
S	554,0	365,0	70,3	74,0	490,0	524,0	595,5	72,0	50,0	420,0	137,0	395,0	70,0
M	578,0	375,0	70,3	73,0	510,0	552,0	614,0	72,0	50,0	420,0	162,5	395,0	70,0
L	602,0	385,0	70,3	73,0	535,0	569,0	632,5	72,0	50,0	420,0	188,0	395,0	70,0
ΧI	626.0	395.0	70.3	73.0	560.0	586.5	651.0	72 O	50.0	420.0	213.5	395.0	70.0

I SRAM FORCE 1X11 I DARK BRONZE GLOSSY

WEIGHT

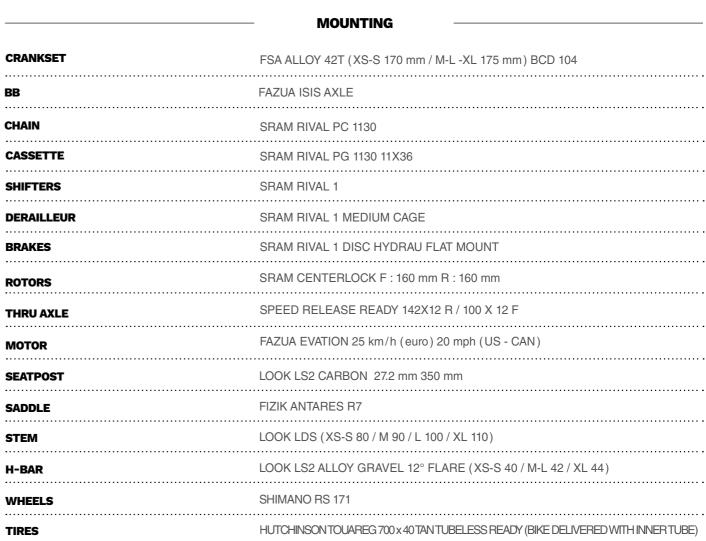


The state of the s	
	MOUNTING —————
CRANKSET	FSA ALLOY 42T (XS-S 170 mm / M-L -XL 175 mm) BCD 104
ВВ	FAZUA ISIS AXLE
CHAIN	SRAM 11 S PC 1130
CASSETTE	SRAM FORCE CS PG 1170 11X36
SHIFTERS	SRAM FORCE 1
DERAILLEUR	SRAM FORCE 1 MEDIUM CAGE
BRAKES	SRAM FORCE
ROTORS	SRAM CENTERLOCK F: 160 mm R : 160 mm
THRU AXLE	SPEED RELEASE READY 142X12 R / 100 X 12 F
MOTOR	FAZUA EVATION 25 km/h (euro) 20 mph (US - CAN)
SEATPOST	LOOK LS2 CARBON 27.2 mm 350 mm
SADDLE	LOOK BY SAN MARCO SHORT FIT DYNAMIC NARROW OPEN FIT
STEM	LOOK LDS (XS 80 / S 90 / M 100 / L 110 / XL 120)
H-BAR	LOOK LS2 ALLOY GRAVEL 12° FLARE (XS-S 40 / M-L 42 / XL 44)
WHEELS	SHIMANO RS 370 TUBELESS

WTB RIDDLER 700 X 37 TAN SIDEWALL TUBELESS READY (BIKE DELIVERED WITH INNER TUBE)

13.9 kg* (SIZE M/WITHOUT PEDALS) * ESTIMATE





14,1 kg* (SIZE M/WITHOUT PEDALS) * ESTIMATE

TIRES

WEIGHT

765 GRAVEL RS

- DESIGNED & MANUFACTURED BY LOOK
- DESIGNED FOR PERFORMANCE
 HIGH MODULUS CARBON FRAME AND FORK
 DIRECT DRIVE INTEGRATED STEM
 FOR FLAWLESS CONTROL
 SPORTS ENDURANCE GEOMETRY
- DESIGNED FOR VERSATILITY

 15% MORE FLEXIBLE DAMPENING: 3D DOUBLE WAVE WIDE WHEEL ARCH

 12 BOTTLE CAGE INSERTS FOR ADVENTURE

E-765 GRAVEL

- BATTERY REPLACEABLE / REMOOVABLE
- INTEGRATED MOTOR AND BATTERY

CONTACT LOOK CYCLE INTERNATIONAL

27 Rue du Docteur Léveillé - CS90013 58028 NEVERS CEDEX

Press Manager

Laura BOLTON laura.bolton@shiftactivemedia.com

Global Communication Manager
Marie GUILLET

mguillet@lookcycle.fr

